OE ENERGY MARKET SNAPSHOT

West Version – January 2014 Data

Office of Enforcement
Federal Energy Regulatory Commission
February 2014

Natural Gas and Fuels Markets

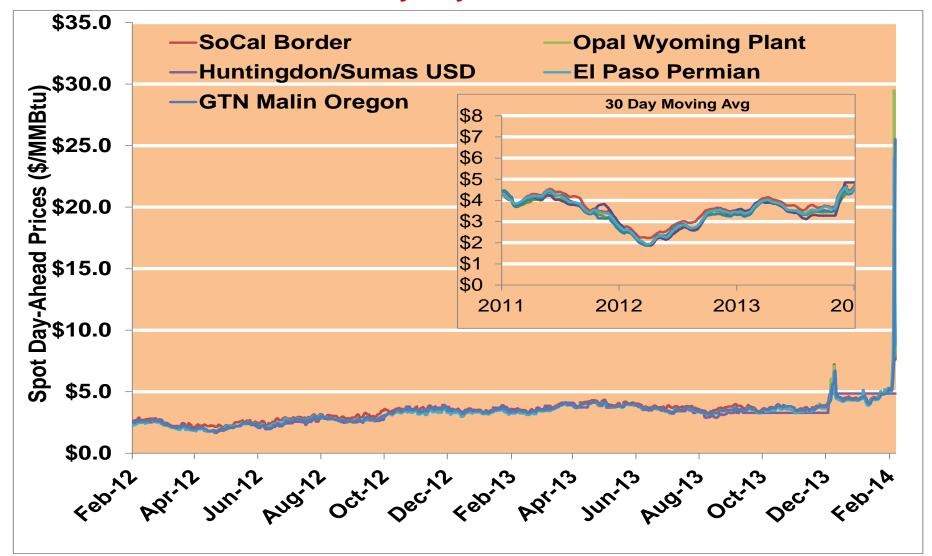
Federal Energy Regulatory Commission • Market Oversight • www.ferc.gov/oversight

West Annual Average Day Ahead Natural Gas Prices

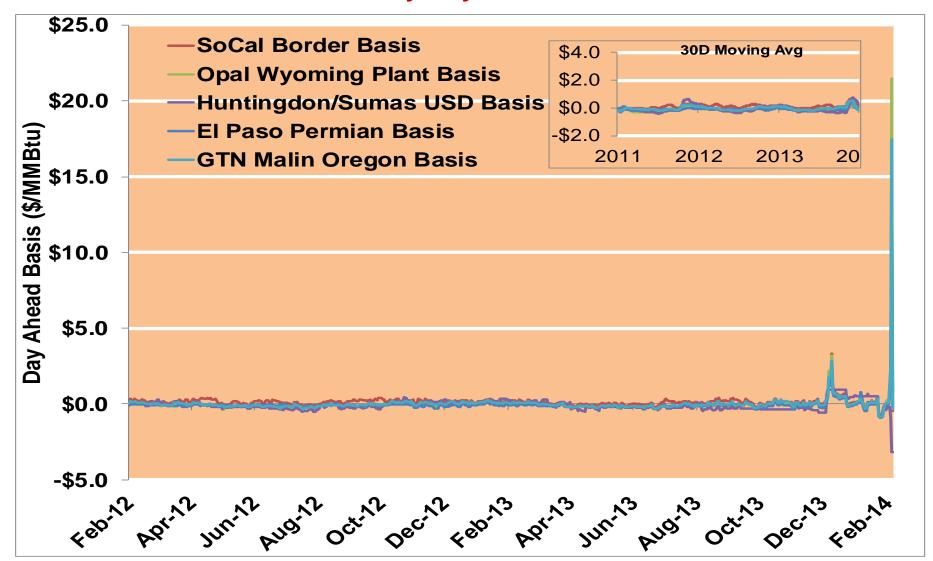
	Average Day		Opal	Huntingdo			
	Ahead Prices	SoCal	Wyoming	n/Sumas	El Paso	GTN Malin	Henry
	(\$/MMBtu)	Border	Plant	USD	Permian	Oregon	Hub
2011	Annual	4.05	3.81	3.89	3.87	3.94	3.98
	Summer	4.18	3.89	3.89	3.99	4.03	4.14
	Winter 2011/2012	2.98	2.74	3.01	2.69	2.86	2.74
2012	Annual	2.68	2.67	2.67	2.67	2.67	2.67
	Summer	2.83	2.58	2.51	2.61	2.61	2.69
	Winter 2012/2013	3.62	3.45	3.56	3.38	3.52	3.47
2013	Annual	3.83	3.83	3.83	3.83	3.83	3.83
	Summer	3.82	3.60	3.49	3.63	3.67	3.75
	Winter 2013/2014	4.37	4.12	4.30	4.17	4.29	4.14
2014 YTD	Annual	4.71	4.58	4.85	4.55	4.65	4.69
	Summer						
	Winter 2014/2015						

Source: ICE Updated 2/18/2014

West Daily Day-Ahead Prices

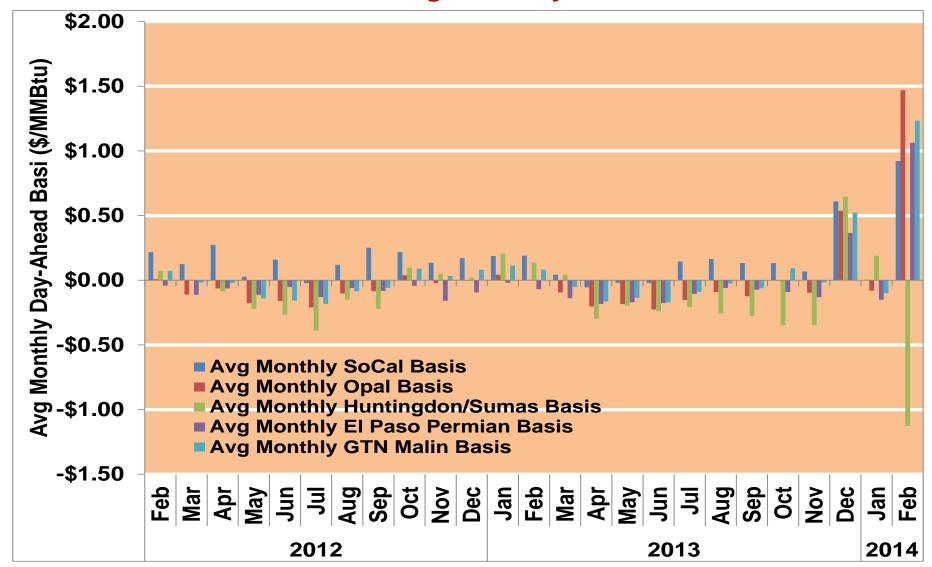


West Daily Day-Ahead Basis



Federal Energy Regulatory Commission • Market Oversight • www.ferc.gov/oversight

West Average Monthly Basis

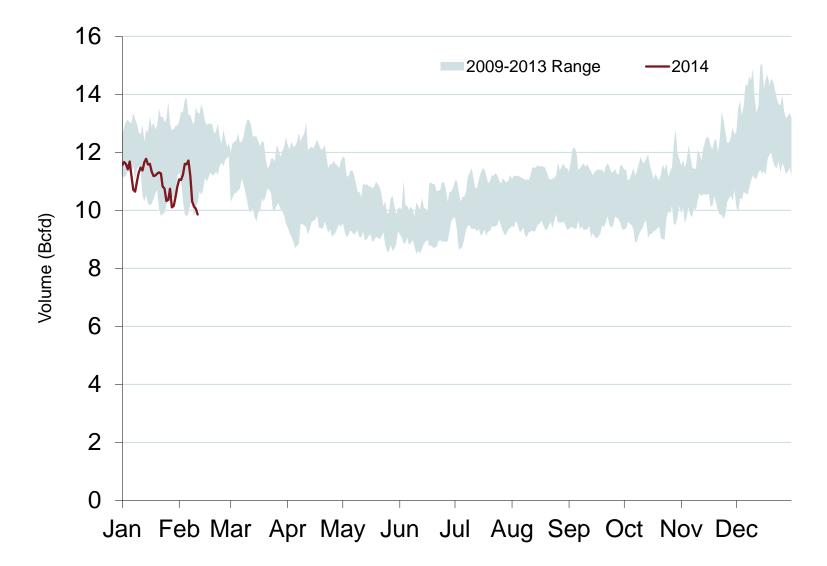


Notes:

Source: ICE Updated 2/18/2014

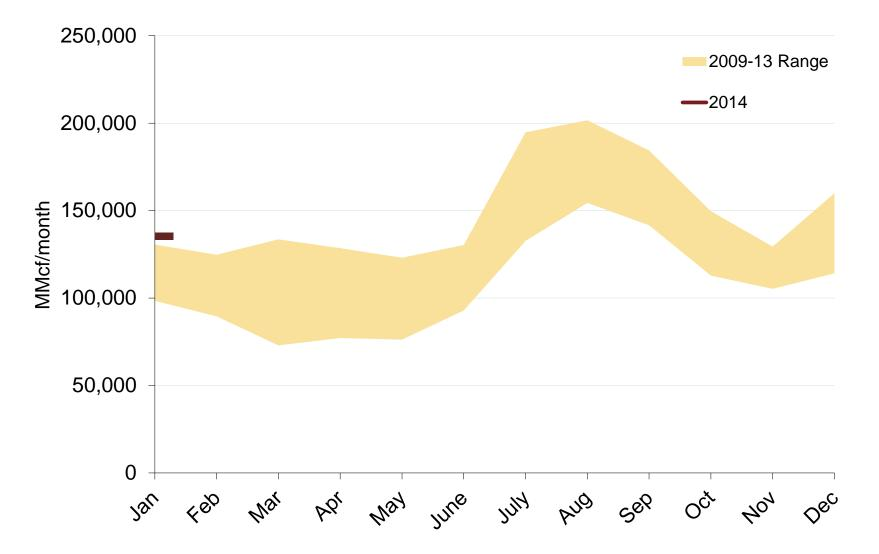
Federal Energy Regulatory Commission • Market Oversight • www.ferc.gov/oversight

Daily West Natural Gas Demand All Sectors



Source: Derived from Bentek Energy data

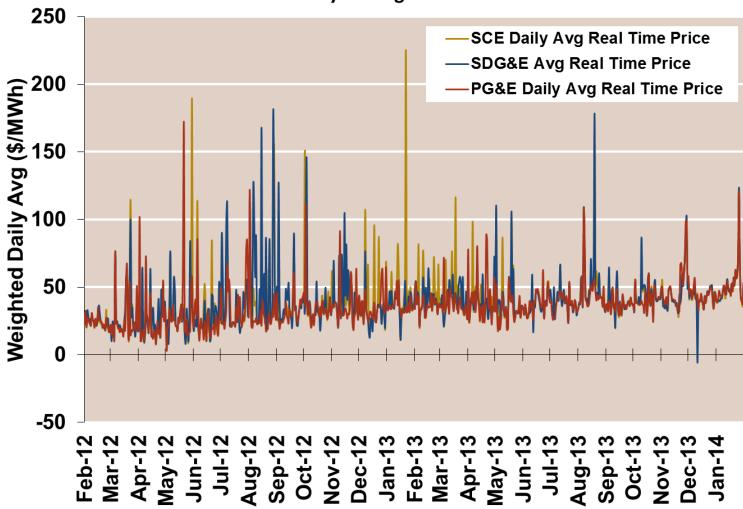
West Natural Gas Consumption for Power Generation



Electricity Markets

CAISO Real Time Prices—Two Year History

CAISO Daily Average Real Time LMP



Source: Genscape via Bloomberg

CAISO System Daily Average Load —Two Year History

